Tide Power

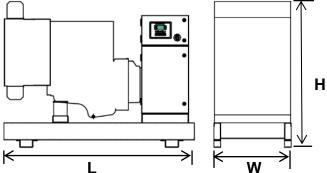
Technical Data

May 2018

Engine	Alternator	Generator	^r Model
Cummins QSZ13-G6	Leroy-Somer LSA47.2VS1	FB388X-C2 / Open	FC388X-C2 / Silent

60Hz/1800R.P.M	3-Ph	ase	r 0.8	Emissions Tier 3			
RATINGS	Prime F	Power	Standby Power		Rated Current	Fuel Consumption	
RATINGS	(PR	: Ρ)	(E:	SP)	Amps	@100% Load	
Voltage (V)	kWe	kVA	kWe kVA		(A)	L/h	
380/220	310	388	340 425		588.8	88.7	
440/254	310	388	340	425	508.5	88.7	
220/127	310	388	340 425		1017	88.7	
230/132	310	388	340	425	927.7	88.7	

1	Key Features:
	- High efficient water cooled diesel engine.
	- Single bearing with brushless alternators (Class H, with AVR).
	- Radiator with pressure cap and drain point.
	- Fully guarded engine-driven fan.
	- Fully welded steel skid base with lifting holes and fork lift legs.
	Integral fuel tank with filler cap and gauge (\leq 650kVA).
	Heavy duty rubber anti-vibration mountings.
	12V or 24V maintenance free starter battery and connecting cables.
	Separate engine-driven battery charging alternator.
and the second in	Spin on oil and fuel filters and dry type air filter element.
	Industrial silencer (15dBA reduction) supplied loose.
de Rower	Auto start control system with LCD show.
	- Battery charger provided.
-	Main line 3P circuit breaker.
1 - 4 -	Rigorous factory test wiring with IEC standard.
	Operation & Maintenance manual & Wiring diagrams.
	Wide range of optional extra features available.
	Overall Dimensions & Weights - Open Set



Overall Dimensions &	& Weights - Open Set	
Length (L)-mm:	3000	
Width (W)-mm:	1360	
Height (H)-mm:	2000	
Dry Weight-kg:	3600	

Ratings: All three phase generator sets are rated at 0.8 power factor. All single-phase generator sets are rated at 0.8 or 1.0 power factor. **Prime Power:** Available continuously at variable load in lieu of commercially purchased power for an unlimited number of hours per year accordance with ISO8528-1, and an overload of 10% permitted for one hour in every twelve hours of operation in accordance with ISO 3046-1. **Standby Power:** Emergency Standby Power in variable load applications in accordance with ISO8528-1 in the event of a utility power failure. No overload available for this service as relevant alternators are peak continuous rated at 27 °C.

TIDE Power reserves the right to change the design or specifications without notice and without any obligation or liability.

Engine			Cu	mmins QSZ13-0					
		Units	Prime	Standby					
	Frequency	Hz	60						
	Engine Speed	r/min	min 1800						
	Cylinders / Type		6 cyl / In-line / 4	-stroke					
	Aspiration		Turbocharged and Charged Air Coo						
	Governor Type		ECM						
General Performance	Bore / Stroke	mm	130/163						
enormance	Displacement	Litres	13						
	Compression Ratio		17.0:1						
	Piston Speed	m/s	9.78						
	Brake Mean Effective Pressure	kPa	1846	2103					
	Engine Power	kWm	360	410					
	Fuel Consumption at 110% Prime Power	Litres/hour	100.1						
	Fuel Consumption at 100% Prime Power	Litres/hour	88.7						
	Fuel Consumption at 75% Prime Power	Litres/hour	68.8						
-uel System	-	Litres/hour	50.2						
	-	Litres/hour	31.1						
	heral manceGovernor Type Bore / Stroke Displacement 	Hours / Litres	8 / 710						
	Maximum Intake Air Restriction with Heavy Duty	Air Cleaner							
	- With Clean Filter Element	kPa	3.2						
Air System	All SystemFuel Consumption at 100% Prime Power Fuel Consumption at 75% Prime Power Fuel Consumption at 50% Prime Power Standard Fuel Tank CapacityMaximum Intake Air Restriction with Heavy Dur - With Clean Filter Element - With Dirty Filter Element Intake Air FlowMaximum Back Pressure Exhaust Gas Flow Exhaust Gas Temperature	kPa	6.2						
	Intake Air Flow	m ³ /min	33.2	33.9					
	Maximum Back Pressure	kPa	13						
Exhaust	Exhaust Outlet Size	mm	130						
System	Exhaust Gas Flow	kg/min	40.5	41.5					
	Exhaust Gas Temperature	°C	438	452					
	Total Oil System Capacity	Litres	75.33						
	Typical Oil Pressure Range - Warm Engine	kPa	207-300						
OII System	Maximum Lube Oil Flow to All Accessories	Litres/min	7.57						
	Maximum Oil Temperature	°C	121						
.	Coolant Capacity - Engine Only	Litres	23.1						
	Fuel Consumption at 50% Prime Power Fuel Consumption at 25% Prime Power Standard Fuel Tank Capacity Maximum Intake Air Restriction with Heavy Duty - With Clean Filter Element - With Dirty Filter Element Intake Air Flow Maximum Back Pressure Exhaust Gas Flow Exhaust Gas Temperature Total Oil System Capacity Typical Oil Pressure Range - Warm Engine Maximum Lube Oil Flow to All Accessories Maximum Oil Temperature Cooling System Cooling System Electric Electric Electric	°C	82-94						
System		°C	102						
Maximum Coolant Temperature - Engine Out Electrical System Voltage		V	24						
	Battery		Maintenance	-free					
System	Connecting Cables		Auailable						
_	Heat Rejection to Ambient	kW	58	66					
Energy	Heat Rejection to Jacket Coolant	kW	153	166					
Balance	Heat Rejection to Exhaust	kW	311	355					

Alternator

60Hz/1800R.P.M

		Units	
	Manufacture / Brand		Leroy-Somer
	Model		LSA47.2VS1
	Coupling / No. of Bearings		Direct / Single Bearing
	Phase / Poles		3-Phase / 4-Pole
	Power Factor		Cos Φ = 0.8
General Data	AVR Regulation		Yes
General Data	Voltage Regulation		± 0,5 %
	Insulation Class		Н
	Drip Proof		IP23
	Excitation		Shunt
	Altitude	m	≤1000
	Overspeed	min ⁻¹	2250

NO.1 Building, YiXu Mechanical & Electrical Park, Gaishan Town, Cangshan District, Fuzhou, Fujian, China. Our Tel: +86-591-28068999, Fax: +86-591-28068900 Email: sales@tpshk.com www.tpshk.com

	EC 2.0 /	EC 3.0 /	EC 4.0 /	EC 5.0 /	
Controller Model / ComAp	Nano Plus	AMF20	AMF25		
Controller Photos					
Standard Supply	×	×	•	0	
Viewable Parameters					
Phase Voltage	×	3	3	3	
Current	Instrumentation	•	•	•	
Frequency	•	•	•	•	
Active Power	×	•	•	•	
Reactive Power	×	•	•	•	
Apparent Power	×	•	•	•	
Power Factor	×	•	•	•	
Electric Energy Metering	×	•	•	•	
Generator Protection					
Abnormal Voltage	•	•	•	•	
Over-current Warning	×	•	•	•	
Over current Protection	•	•		•	
Over Frequency Protection	•	•	•	•	
Short Circuit Protection	MCCB / ●	MCCB / ●	MCCB / ●	MCCB / ●	
Engine Figure					
Dil Pressure	•	•	•	•	
Nater Temperature		•	•	•	
Fuel Meter / Fuel Sensor	•/0	•/0	●/O	•/0	
Speed	•/0	•	•	•	
-	-	-	-	•	
Battery Voltage	•	•	•	•	
Elapsed Time	•	•	•	•	
Engine Protection					
Low Oil Pressure Warning	×	•	•	•	
Low Oil Pressure Protection	•	•	•	•	
High Temperature Warning	×	•	•	•	
High Temperature Protection	•	•	•	•	
Overspeed Warning	×	•	•	•	
Overspeed Protection	×	•	•	•	
Alternator Charger	•	•	•	•	
Functions					
Remote Start	•	•	•	•	
AMF (Auto Main Failure)	•	•	•	•	
Programmable Intput	•	•	•	•	
Programmable Output	•	•	•	•	
Expand Module	×	0	0	0	
Communication Function	×	0	0	•/ RS232 / 485	
Communication Port	USB	0	0	RS232 / 485	
CAN Desides technologies	•	×	•	•	
Service Indicate	×	×	•	•	
Fault History	● ×	•	•	•	
Gen-Gen Synchronising		Х	×		

Tide Power Technology Co., Ltd. NO.1 Building, YiXu Mechanical & Electrical Park, Gaishan Town, Cangshan District, Fuzhou, Fujian, China. Our Tel: +86-591-28068999, Fax: +86-591-28068900 Email: sales@tpshk.com www.tpshk.com

Enclosure / Canopy

"Ensure a quieter life with our sound attenuation system." Features:

Extremely Rugged & Highly Corrosion Resistant Construction

- Body made from 2.0mm sheet steel components with powder coating
- 8-12 hours built-in fuel tank integrated into the skid-mount base
- Excellent design and craftmanship
- Compact structure and longer service life
- · Residential silcencer to made sure the sound level.
- Zinc alloy with black powder coated locks and hinges and proven to withstand corrosive conditions.

Easy Commissioning and Maintenance

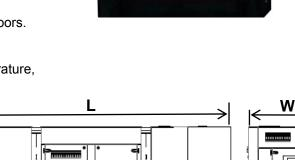
- Separate & Standing control room at end side, easy reachable electrical power connections, board.
- Side doors allowing 180° opening rotation .
- Radiator fill access through cover in canopy roof.
- Lube oil drain and radiator drain.
- Manual lube oil pump provided.

Security and Safety

- Earth leakage protection.
- 40-50mm non-inflammable sponge inside.
- Control panel viewing window in a lockable access door.
- Emergency stop button mounted on canopy exterior.
- Fuel fill and battery can only be reached via lockable access doors.
- Exhaust silencing system enclosed for operator safety
- Efficient management of cooling air to avoid high water temperature, reliable operation under harshest conditions.

Transportability

- Lifting points on top to move genset easily.
- Fork lift legs provided and easy to loose to fix the genset.





Overall Dimensions & Weight & Noice										
Dimensions	imensions Weight Noice Level Base Tank @100% Lo									
(L x W x H) mm	kg	dB(A) at 7m	Hours	Litres						
4800×1800×2230	4600	≪85	8	710						





www.tpshk.com

Н

Automatic Transfer Switch

Tide Power offers not only a changeover switch but also an integrated mains detection and switch system for your 24 Hour Power Protection. The system enables automatic start-up and operation of the generating set in the event of a mains power failure, overvoltage or loss of a mains automatic re-transfer once it come back.

System Advantages

- Automatically transfer and re-transfer load from main power to gen-power without operator intervention.operation (Both automatic and manual).
- ATS Controller (AMF function), seamless integration with AMF25
- Available from 32 4000A, better protection for 4 pole switch.
- Available in standard, bypass isolation and service-entrance configurations.
- Configurable in open, closed and programmed transition operating modes.
- Designed to interface seamlessly with TIDE POWER generators and switchgear.
- Drip proof IP42 enclosure.
- · Easy installation: wall-mounted & floor standing
- Comes fully loaded with the technology to do the job.

50/60 Hz, 32-4000 Amps

Rated Current	Amps	32	63	80	100	125	160	200	250	300	315	400	630	800	1000	1250	1600	2000	2500	3200	4000A
	Chinese	×	Α	×	Α	×	в	×	с	×	×	с	с	D	D	D	D	Е	E	E	×
Breaker Type	ABB	в	в	×	в	в	в	в	в	×	с	с	D	D	D	D	D	Е	E	×	×
	Socomec	×	в	в	в	в	в	×	в	×	×	с	D	D	D	D	E	Е	E	E	E

Dimensions : mm

A: 400×200×500

Genset:

Optionals (All depends)

Materials & Miscellaneous

Ÿ Standard accoustic enclosure genset

Ÿ Marine class painting and other special painting

B: 500×300×650

C: 600×400×1200

Genset:

Custom-Made solutions

D: 800×600×1400

Materials & Miscellaneous

- Ön road trailer (EU) type
- Ÿ Rental type genset
- Ÿ Mining type genset
- Ÿ Marine type genset
- Ÿ High temp. Radiator for silenttype genset
- Ÿ EPA series gensets

Ÿ Standard ATS

Ÿ Extended warranty


Ÿ Additional sensors

Ÿ Off road trailer type

Ÿ Extended factory test

- Ϋ́ Mounted fire extinguisher
- Ÿ Additional vibration isolation
- Ϋ Wooden case packaging
- Ÿ Tide Power tool kit
- Ÿ Additional operation manual
- Ÿ Nylon canvas wrapped packaging
- lifon shelf for double stack shipping
- Ÿ Water jacket heater
- Additional CE features selection.





E: 1000×800×1600

Optionals (All depends)

Diesel Engine/ Baseframe Mounted Accessories:

Cooling System

- Ÿ Engine heat guards
- Ϋ Low coolant level alarm & shutdown (Depends on engine series)
- ϔ High temp. & Anti-erosion radiator upgrade for open type genset
- Ÿ 50% antifreeze @-36°C

Filters

Ÿ Extra air filters for time-maintenance

- Double heavy duty air filters
- Ÿ Extra fuel filters for time-maintenance
- Ÿ Extra oil filters for time-maintenance

Exhaust

Ÿ Residential silencer for open type genset

- Ÿ Stainless steel silencer and kits
- Heat protection guard

Fuel & Oil

Ϋ́ Separated / External fuel tank

- Ÿ Water fuel separator
- Ϋ3 way fuel valve
- Ÿ Manual bypass valve
- Ÿ Lub oil make up tank
- Ľub oil drain pump
- Ÿ Fuel level sensor
- Ÿ Fuel cooler
- Ÿ Automatic remote fuel supply with fuel level switch
- & low fuel level alarmshutdown.
- Öoolant heater 220/240V
- Ÿ Lub-oil heater for severe cold weather

Starting & Charging

- Ÿ Bulk starting battery -17°C below
- Ÿ Battery removal switch
- Ÿ Battery heater

Control System & Power Termination:

Control System & Breakers

- Ϋ́ Different functional modules with
- Tide Easycon refer to other table
- \ddot{Y} Mounted audible and visable llighting
- Ÿ Control panel cover (80kva or below)
- Ÿ Motorized circuit breaker 3 Poles
- Ϋ́ Motorized circuit breaker 4 Poles
- ŸACB 3 Poles
- Ÿ MCCB 4 poles
- $\ddot{\mathsf{Y}}$ Different breaker brands, like ABB etc
- Ÿ Leakage protection switch

Custom-Made solutions

Diesel Engine/ Baseframe Mounted Accessories:

Cooling System

- Ÿ Anti-erosion radiator for silent type genset
- Ϋ́ Remote radiator with heat exchanger
- Ÿ Remote cooling tower with heat exchanger

Filters

- Mounted heavy duty air filter

Exhaust

Ÿ Mounted heavy duty air filter

Fuel & Oil

- Bulk base fuel tank
- Bunded base fuel tank

Starting & Charging

Ÿ None

Control System & Power Termination:

Control System & Breakers

- Various standard sockets mounted outside the enclosure

Brushless Alternator:

- Ÿ12 Lead stator (change voltage depends)
- Knterchangeable S.A.E flanges and drive discs
- \ddot{Y} Convenient filters on air inlets and outlets
- Ÿ Coastal type [] Alternator painting color P.M.G or auxiliary
- ŸAREP for Leroy-Somer only
- Ÿ Shunt trip
- Ÿ Exterior potentiometer
- Ÿ Auxiliary contacts and double bearing
- Änti-condensation heater
- Ÿ Stator thermal protection
- Ÿ Quadrature droop kits

Enclosure & Canopy:

Weather protective & Sound proof

- Ÿ R series
- ISO 20ft containerized
- Ÿ ISO 40ft containerized
- Stainless steel locks and hinges

Custom-Made solutions

Brushless Alternator:

- Ÿemperature rise class F Marine type alternator P upgrade HV

Enclosure & Canopy:

Weather protective & Sound proof

- Super silent enclosure

Ϋ Weather proof enclosure

- Älat sponge sound absorber enclosure
- $\ddot{\mathbf{P}}$ orous sheet with rockwool sound absorber enclosure

Please refer to Tide Power sales department for full details of the above options.

Warranty

Tide Power distributor, dealer, or authorized representative performs startup within 6 months of the date of shipment from the factory, warranty coverage will begin on the startup date (Register the startup date to Tide with in 6 month is essential and can be enforced). This warranty does not apply to malfunctions caused by damages, unreasonable use, misuse, repair or service by unauthorized persons, or normal wear and tear.

Warranty Coverage

Generators used to commercial utility source: One (1) year or 1000 hours (whichever occurs first) from date of shipment from the factory or registered startup date.