

## **Technical Data**

May 2018

Engine Alternator Generator Model

Cummins 6ZTAA13-G4 Leroy-Somer LSA47.2VS2 FB450X-C1/Open FC450X-C1 / Silent

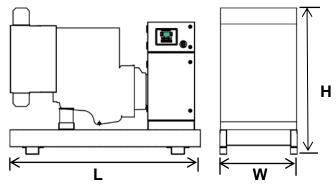
60Hz/1800R.P.M	3-Phase	Power Factor	Emissions		
OUTIZ/ TOUUK.F.IVI	3-Filase	Factor Cos Φ = 0.8	N/A		

RATINGS	Prime F	Power	Standby	y Power	Rated Current	Fuel Consumption @100% Load		
	(PR	P)	(E:	SP)	Amps			
Voltage (V)	kWe	kVA	kWe	kVA	(A)	L/h		
380/220	360	450	390	488	683.7	98.1		
440/254	360	450	390 488		590.5	98.1		
220/127	360	450	390	488	1181.0	98.1		
230/132	360	450	390 488		1129.6	98.1		



#### Key Features:

- High efficient water cooled diesel engine.
- Single bearing with brushless alternators (Class H, with AVR).
- Radiator with pressure cap and drain point.
- Fully guarded engine-driven fan.
- Fully welded steel skid base with lifting holes and fork lift legs.
- Integral fuel tank with filler cap and gauge (≤650kVA).
- Heavy duty rubber anti-vibration mountings.
- 12V or 24V maintenance free starter battery and connecting cables.
- Separate engine-driven battery charging alternator.
- Spin on oil and fuel filters and dry type air filter element.
- Industrial silencer (15dBA reduction) supplied loose.
- Auto start control system with LCD show.
- Battery charger provided.
- Main line 3P circuit breaker.
- Rigorous factory test wiring with IEC standard.
- Operation & Maintenance manual & Wiring diagrams.
- Wide range of optional extra features available.



Overall Dimensions &	& Weights - Open Set	
Length (L)-mm:	3150	
Width (W)-mm:	1300	
Height (H)-mm:	2100	
Dry Weight-kg:	3850	
	<u> </u>	

Ratings: All three phase generator sets are rated at 0.8 power factor. All single-phase generator sets are rated at 0.8 or 1.0 power factor.

Prime Power: Available continuously at variable load in lieu of commercially purchased power for an unlimited number of hours per year accordance with ISO8528-1, and an overload of 10% permitted for one hour in every twelve hours of operation in accordance with ISO 3046-1.

Standby Power: Emergency Standby Power in variable load applications in accordance with ISO8528-1 in the event of a utility power failure.

No overload available for this service as relevant alternators are peak continuous rated at 27 °C.

TIDE Power reserves the right to change the design or specifications without notice and without any obligation or liability.

Engine			Cumn	nins 6ZTAA13-G					
		Units	Prime	Standby					
	Frequency	Hz	60						
	Engine Speed	r/min	1800						
	Cylinders / Type		6 cyl / In-line / 4-	stroke					
	Aspiration		Turbocharged and Charg	jed Air Cooled					
General Performance	Governor Type		Electronic Gove	ernor					
	Bore / Stroke	mm							
renomiance	Displacement	Litres	13						
	Compression Ratio		17.0:1						
	Piston Speed	m/s	8.15						
	Brake Mean Effective Pressure	kPa	2051	2158					
	Engine Power	kWm	400	415					
	Fuel Consumption at 110% Prime Power	Litres/hour	103.3						
	Fuel Consumption at 100% Prime Power	Litres/hour	98.1						
	Fuel Consumption at 75% Prime Power	Litres/hour	70.4						
	Fuel Consumption at 50% Prime Power	Litres/hour	46.4						
	Fuel Consumption at 25% Prime Power	Litres/hour	26.3						
	Standard Fuel Tank Capacity	Hours / Litres	8 / 780						
	Maximum Intake Air Restriction with Heavy Duty	Air Cleaner							
A: 0 .	- With Clean Filter Element	kPa	3.2						
Air System	- With Dirty Filter Element	kPa	6.2						
	Intake Air Flow	m³/min	32.7	33.1					
	Maximum Back Pressure	kPa	13						
Exhaust	Exhaust Outlet Size	mm	130						
System	Exhaust Gas Flow	kg/min	34.1	34.5					
	Exhaust Gas Temperature	°C	614	646					
	Total Oil System Capacity	Litres	45.42						
Oil Custom	Typical Oil Pressure Range - Warm Engine	kPa	207-276						
Oil System	Maximum Lube Oil Flow to All Accessories	Litres/min	7.57						
	Maximum Oil Temperature	°C	121						
	Coolant Capacity - Engine Only	Litres	23.1						
Cooling	Standard Thermostat (Modulating) Range	°C	82-94						
System	Maximum Coolant Temperature - Engine Out	°C	102						
	Electrical System Voltage	V	24						
Electric	Battery	1	Maintenance-free						
System	Connecting Cables	1	Auailable						
_	Heat Rejection to Ambient	kW	65	67					
Energy	Heat Rejection to Jacket Coolant	kW							
Balance	Heat Rejection to Exhaust	kW	346	167 359					

		Units	
	Manufacture / Brand		Leroy-Somer
	Model		LSA47.2VS2
	Coupling / No. of Bearings		Direct / Single Bearing
	Phase / Poles		3-Phase / 4-Pole
	Power Factor		Cos Φ = 0.8
General Data	AVR Regulation		Yes
General Data	Voltage Regulation		± 0,5 %
	Insulation Class		Н
	Drip Proof		IP23
	Excitation		Shunt
	Altitude	m	≤1000
	Overspeed	min <sup>-1</sup>	2250

Controller Model / ComAp	EC 2.0 /	EC 3.0 /	EC 4.0 /	EC 5.0 /		
	Nano Plus	AMF20	AMF25	IG-NT		
	httd://Mandiff	InteliLite" AMF 20 ConAp	IntellLite® AUF 25 ComAc	InteliGen"		
Controller Photos						
			* ** ** ** ** ** ** ** ** ** ** ** ** *			
Standard Supply	×	•	0	0		
/iewable Parameters						
Phase Voltage	×	3	3	3		
Current	Instrumentation	•	•	•		
requency	•	•	•	•		
Active Power	×	•	•	•		
Reactive Power	×	•	•	•		
Apparent Power	×	•	•	•		
Power Factor	×	•	•	•		
Electric Energy Metering	X	•	•	•		
Generator Protection						
Abnormal Voltage	•	•	•	•		
Over-current Warning	×	•	•	•		
Over current Protection	•	•	•	•		
Over Frequency Protection	•	•	•	•		
Short Circuit Protection	MCCB / ●	MCCB / ●	MCCB / ●	MCCB / ●		
Engine Figure						
Oil Pressure	•	•	•	•		
Vater Temperature	•	•	•	•		
Fuel Meter / Fuel Sensor	●/○	•/0	●/○	●/○		
Speed	•	•	•	•		
Battery Voltage	•	•	•	•		
Elapsed Time	•	•	•	•		
Engine Protection						
Low Oil Pressure Warning	×	•	•	•		
Low Oil Pressure Protection	•	•	•	•		
ligh Temperature Warning	×	•	•	•		
High Temperature Protection	•	•	•	•		
Overspeed Warning	×	•	•	•		
Overspeed Protection	×	•	•	•		
Alternator Charger	•	•	•	•		
Functions						
Remote Start	•	•	•	•		
AMF (Auto Main Failure)	•	•	•	•		
Programmable Intput	•	•	•	•		
Programmable Output	•	•	•	•		
expand Module	×	0	0	0		
Communication Function	×	0	0	●/ RS232 / 485		
Communication Port	USB	0	0	RS232 / 485		
CAN	•	×	•	•		
Service Indicate	X	×	•	•		
ault History	•	•	•	•		
Gen-Gen Synchronising	×	×	×	•		

Tide Power Technology Co., Ltd.NO.1 Building, YiXu Mechanical & Electrical Park, Gaishan Town, Cangshan District, Fuzhou, Fujian, China.Our Tel: +86-591-28068999, Fax: +86-591-28068900Email: sales @tpshk.comwww.tpshk.com

O Available as Optional

Remark:

Standard Supply

x Not Available

"Ensure a quieter life with our sound attenuation system." Features:

#### Extremely Rugged & Highly Corrosion Resistant Construction

- Body made from 2.0mm sheet steel components with powder coating
- 8-12 hours built-in fuel tank integrated into the skid-mount base
- Excellent design and craftmanship
- Compact structure and longer service life
- Residential silcencer to made sure the sound level.
- Zinc alloy with black powder coated locks and hinges and proven to withstand corrosive conditions.


# Title Power

#### Easy Commissioning and Maintenance

- Separate & Standing control room at end side, easy reachable electrical power connections, board.
- Side doors allowing 180° opening rotation .
- Radiator fill access through cover in canopy roof.
- Lube oil drain and radiator drain.
- Manual lube oil pump provided.

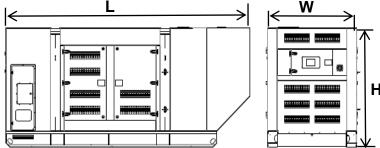
#### Security and Safety

- Earth leakage protection.
- 40-50mm non-inflammable sponge inside.
- Control panel viewing window in a lockable access door.
- Emergency stop button mounted on canopy exterior.
- Fuel fill and battery can only be reached via lockable access doors.
- Exhaust silencing system enclosed for operator safety
- Efficient management of cooling air to avoid high water temperature,
   reliable operation under harshest conditions.



#### Transportability

- Lifting points on top to move genset easily.
- Fork lift legs provided and easy to loose to fix the genset.



Overall Dimensions & Weight & Noice										
Dimensions	Weight	Noice Level	Base Tank @100% Lo							
(LxWxH)mm	kg	dB(A) at 7m	Hours	Litres						
4700×1600×2250	5600	≤80	8	780						

Tide Power offers not only a changeover switch but also an integrated mains detection and switch system for your 24 Hour Power Protection. The system enables automatic start-up and operation of the generating set in the event of a mains power failure, overvoltage or loss of a mains automatic re-transfer once it come back.

#### System Advantages

- Automatically transfer and re-transfer load from main power to gen-power without operator intervention.operation (Both automatic and manual).
- ATS Controller (AMF function), seamless integration with AMF25
- Available from 32 4000A, better protection for 4 pole switch.
- Available in standard, bypass isolation and service-entrance configurations.
- Configurable in open, closed and programmed transition operating modes.
- Designed to interface seamlessly with TIDE POWER generators and switchgear.
- Drip proof IP42 enclosure.
- · Easy installation: wall-mounted & floor standing
- Comes fully loaded with the technology to do the job.

#### 50/60 Hz, 32-4000 Amps

Rated Current	Amps	32	63	80	100	125	160	200	250	300	315	400	630	800	1000	1250	1600	2000	2500	3200	4000A
	Chinese	×	Α	×	Α	×	В	×	С	×	×	С	С	D	D	D	D	Е	E	E	×
Breaker Type	ABB	В	В	×	В	В	В	В	В	×	С	С	D	D	D	D	D	Е	E	×	×
	Socomec	×	В	В	В	В	В	×	В	×	×	С	D	D	D	D	E	Е	Е	E	Е

Dimensions: mm

A: 400×200×500

Genset:

B: 500×300×650

C: 600×400×1200

D: 800×600×1400

E: 1000×800×1600

#### Optionals (All depends)

## Materials & Miscellaneous

- Ÿ Marine class painting and other special painting
- Ÿ Standard accoustic enclosure genset
- Ÿ Extended warranty
- Ÿ Extended factory test
- Ÿ Additional sensors
- Ÿ Off road trailer type
- Ÿ Standard ATS
- Ÿ Mounted fire extinguisher
- Ÿ Additional vibration isolation
- Ÿ Wooden case packaging
- Ÿ Tide Power tool kit
- Ÿ Additional operation manual
- Ÿ Nylon canvas wrapped packaging
- Yon shelf for double stack shipping
- Ÿ Water jacket heater
- Additional CE features selection.

#### **Custom-Made solutions**

#### Genset:

#### Materials & Miscellaneous

- Ön road trailer (EU) type
- Ÿ Rental type genset
- Ÿ Mining type genset
- Ÿ Marine type genset
- Ÿ High temp. Radiator for silenttype genset
- Ÿ EPA series gensets

#### Optionals (All depends)

#### **Custom-Made solutions**

#### Diesel Engine/ Baseframe Mounted Accessories:

# **Cooling System**

- Ÿ Engine heat guards
- Ÿ Low coolant level alarm & shutdown (Depends on engine series)
- Ÿ High temp. & Anti-erosion radiator upgrade for open type genset
- Ÿ 50% antifreeze @-36°C

# **Cooling System**

Ÿ Anti-erosion radiator for silent type genset

Diesel Engine/ Baseframe Mounted Accessories:

- Ÿ Remote radiator with heat exchanger
- Ÿ Remote cooling tower with heat exchanger

#### **Filters**

- Ÿ Extra air filters for time-maintenance
- Double heavy duty air filters
- Ÿ Extra fuel filters for time-maintenance
- Ÿ Extra oil filters for time-maintenance

#### **Filters**

- Mounted heavy duty air filter

#### **Exhaust**

- Ÿ Residential silencer for open type genset
- Ÿ Stainless steel silencer and kits
- Heat protection guard

#### **Exhaust**

Ÿ Mounted heavy duty air filter

#### Fuel & Oil

- Ÿ Separated / External fuel tank
- Ÿ Water fuel separator
- Ÿ 3 way fuel valve
- Ÿ Manual bypass valve
- Ÿ Lub oil make up tank
- Yub oil drain pump
- Ÿ Fuel level sensor
- Ÿ Fuel cooler
- Ÿ Automatic remote fuel supply with fuel level switch
  - & low fuel level alarmshutdown.
- Coolant heater 220/240V
- Ÿ Lub-oil heater for severe cold weather

#### Fuel & Oil

- Bulk base fuel tank
- Bunded base fuel tank

#### Starting & Charging

- Ÿ Bulk starting battery -17°C below
- Ÿ Battery removal switch
- Ÿ Battery heater

#### Starting & Charging

Ÿ None

#### Control System & Power Termination:

### **Control System & Breakers**

- Ÿ Different functional modules with
- Tide Easycon refer to other table
- Ÿ Mounted audible and visable llighting
- Ÿ Control panel cover (80kva or below)
- Ÿ Motorized circuit breaker 3 Poles
- Ÿ Motorized circuit breaker 4 Poles
- Ÿ ACB 3 Poles
- Ÿ MCCB 4 poles
- Ÿ Different breaker brands, like ABB etc
- Ÿ Leakage protection switch

Control System & Power Termination:

#### **Control System & Breakers**

- Ÿarious standard sockets mounted outside the enclosure

#### Optionals (All depends)

#### **Custom-Made solutions**

Brushless Alternator:

#### Brushless Alternator:

## Ÿ 12 Lead stator (change voltage depends)

- Miterchangeable S.A.E flanges and drive discs
- Ÿ Convenient filters on air inlets and outlets
- Ÿ Coastal type [] Alternator painting color Ÿ.M.G or auxiliary
- Ÿ AREP for Leroy-Somer only
- Ÿ Shunt trip
- Ÿ Exterior potentiometer
- Ÿ Auxiliary contacts and double bearing
- Änti-condensation heater
- Ÿ Stator thermal protection
- Ÿ Quadrature droop kits

#### Enclosure & Canopy:

- Super silent enclosure
- Ÿ Weather proof enclosure
- Flat sponge sound absorber enclosure

Weather protective & Sound proof

- Forous sheet with rockwool sound absorber enclosure

- Ÿemperature rise class F Marine type alternator P upgrade MV

#### Enclosure & Canopy:

#### Weather protective & Sound proof

- ŸR series
- ISO 20ft containerized
- Ÿ ISO 40ft containerized
- Stainless steel locks and hinges

Please refer to Tide Power sales department for full details of the above options.

#### Warranty

Tide Power distributor, dealer, or authorized representative performs startup within 6 months of the date of shipment from the factory, warranty coverage will begin on the startup date (Register the startup date to Tide with in 6 month is essential and can be enforced). This warranty does not apply to malfunctions caused by damages, unreasonable use, misuse, repair or service by unauthorized persons, or normal wear and tear.

#### **Warranty Coverage**

Generators used to commercial utility source: One (1) year or 1000 hours (whichever occurs first) from date of shipment from the factory or registered startup date.