# **Tide Power**

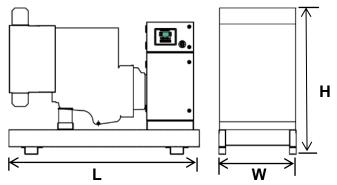
# **Technical Data**

April 2018

Engine	Alternator	Generator	Model
Cummins KTA38-G2B	Leroy-Somer LSA 49.3 M8	FB800-C / Open	TCM800C / Silent

50Hz/1500rpm	3-Ph	ase		Power Facto ctor Cos Φ =	-	Emissions N/A			
RATINGS	Prime F	ower	Standby	/ Power	Rated Current	Fuel Consumption			
RATINGS	(PR	P)	(E:	SP)	Amps	@100% Load			
Voltage (V)	kWe	kVA	kWe	kVA	(A)	L/h			
380/220	640	640 800		888	1215.5	170.0			
400/230	640	800	710	888	1154.7	170.0			
415/240	640	800	710	888	1113.0	170.0			

	Key Features:
	- High efficient water cooled diesel engine.
	- Single bearing with brushless alternators (Class H, with AVR).
	- Radiator with pressure cap and drain point.
	- Fully guarded engine-driven fan.
	- Fully welded steel skid base with lifting holes and fork lift legs.
	- Integral fuel tank with filler cap and gauge ( $\leqslant$ 650kVA).
	- Heavy duty rubber anti-vibration mountings.
	- 12V or 24V maintenance free starter battery and connecting cables.
	- Separate engine-driven battery charging alternator.
	- Spin on oil and fuel filters and dry type air filter element.
A POWER	<ul> <li>Industrial silencer (15dBA reduction) supplied loose.</li> </ul>
	- Auto start control system with LCD show.
	- Battery charger provided.
	- Main line 3P circuit breaker.
	<ul> <li>Rigorous factory test wiring with IEC standard.</li> </ul>
	- Operation & Maintenance manual & Wiring diagrams.
	- Wide range of optional extra features available.



Overall Dimensions & Weights - Open Set									
Length (L)-mm:	4200								
Width (W)-mm:	1700								
Height (H)-mm:	2400								
Dry Weight-kg:	7600								

**Ratings:** All three phase generator sets are rated at 0.8 power factor. All single-phase generator sets are rated at 0.8 or 1.0 power factor. **Prime Power:** Available continuously at variable load in lieu of commercially purchased power for an unlimited number of hours per year accordance with ISO8528-1, and an overload of 10% permitted for one hour in every twelve hours of operation in accordance with ISO 3046-1. **Standby Power:** Emergency Standby Power in variable load applications in accordance with ISO8528-1 in the event of a utility power failure. No overload available for this service as relevant alternators are peak continuous rated at 27 °C.

TIDE Power reserves the right to change the design or specifications without notice and without any obligation or liability.

Engine			-	ummins KTA38-G				
		Units	Prime	Standby				
	Frequency	Hz	50					
	Engine Speed	r/min	1500					
	Cylinders / Type		12 cyl / 60° Ve	ee / 4-stroke				
	Aspiration		Turbocharged	, Aftercooled				
General	Governor Type		Electronic	Governor				
Performance	Bore / Stroke	mm	159/1	159				
i enermanee	Displacement	Litres	38	3				
	Compression Ratio		14.5	5:1				
	Piston Speed	m/s	7.9	)				
	Brake Mean Effective Pressure	kPa	1499	1665				
	Engine Power	kWm	711	790				
	Fuel Consumption at 110% Prime Power	Litres/hour	18	7				
	Fuel Consumption at 100% Prime Power	Litres/hour	17	0				
	Fuel Consumption at 75% Prime Power	Litres/hour	13	1				
Fuel System	Fuel Consumption at 50% Prime Power	Litres/hour	92	2				
	Fuel Consumption at 25% Prime Power	Litres/hour	54	1				
	Standard Fuel Tank Capacity	Hours / Litres	N//	Ą				
	Maximum Intake Air Restriction with Heavy Duty	Air Cleaner						
Air Sustam	- With Clean Filter Element	kPa	3.7	3				
Air System	- With Dirty Filter Element	kPa	6.2	3				
	Intake Air Flow	Litres/s	850	920				
	Maximum Back Pressure	kPa	10	)				
Exhaust	Exhaust Outlet Size	mm	15	2				
System	Exhaust Gas Flow	Litres/sec.	2398	2634				
	Exhaust Gas Temperature	°C	541	552				
	Total Oil System Capacity	Litres	135	.1				
	Oil Pan Capacity - Low	Litres	121	.1				
Oil System	Oil Pan Capacity - High	Litres	151.	.4				
	Maximum Oil Temperature	°C	12	1				
0 "	Coolant Capacity - Engine Only	Litres	123	.8				
Cooling	Standard Thermostat (Modulating) Range	°C	82-9	93				
System	Maximum Allowable Top Tank Temperature	°C	100	104				
	Electrical System Voltage	V	24	1				
Electric	Battery		Maintenar	nce-free				
System	Connecting Cables		Auaila					
_	Radiated Heat to Ambient	kW	101	111				
Energy	Heat Rejection to Coolant	kW	407	448				
Balance	Heat Rejection to Exhaust	kW	N/A	N/A				

# Alternator

# 50Hz/1500rpm

		Units	
	Manufacture / Brand		Leroy-Somer
	Model		LSA 49.3 M8
	Coupling / No. of Bearings		Direct / Single Bearing
	Phase / Poles		3-Phase / 4-Pole
	Power Factor		Cos Φ = 0.8
General Data	AVR Regulation		Yes
General Data	Voltage Regulation		± 0,5 %
	Insulation Class		Н
	Drip Proof		IP23
	Excitation		AREP
	Altitude	m	≤1000
	Overspeed	min <sup>-1</sup>	2250

NO.1 Building, YiXu Mechanical & Electrical Park, Gaishan Town, Cangshan District, Fuzhou, Fujian, China. Our Tel: +86-591-28068999, Fax: +86-591-28068900 Email: sales@tpshk.com www.tpshk.com

ontroller Model / ComAp ontroller Photos tandard Supply tewable Parameters hase Voltage urrent equency trive Power eactive Power eactive Power oparent Power oparent Power over Factor ectric Energy Metering	EC 2.0 / Nano Plus	EC 3.0 / AMF20	EC 4.0 /         AMF25         Initiation (Initiation (Initiati (In	EC 5.0/ IG-NT IG-N
tandard Supply iewable Parameters hase Voltage urrent equency tive Power eactive Power bactive Power ba	× Note: Second		Image: Control of the second secon	
iewable Parameters hase Voltage urrent equency tive Power eactive Power oparent Power ower Factor ectric Energy Metering	× Instrumentation	• • • • •	3 0 0 0 0 0 0 0 0 0 0 0 0 0	3 • • •
nase Voltage urrent equency etive Power eactive Power oparent Power ower Factor ectric Energy Metering	Instrumentation	• • • • •	• • • • • •	• • • •
urrent equency stive Power eactive Power oparent Power ower Factor ectric Energy Metering	Instrumentation	• • • • •	• • • • • •	• • • •
equency trive Power eactive Power oparent Power ower Factor ectric Energy Metering	• × × × × ×	• • • •	• • • •	•
extive Power exective Power oparent Power ower Factor ectric Energy Metering	× × × ×	•	• • • •	•
eactive Power oparent Power ower Factor ectric Energy Metering	× × ×	•	• • • • • • • • • • • • • • • • • • • •	•
oparent Power ower Factor ectric Energy Metering	X X	•	•	•
ower Factor ectric Energy Metering	×	•	•	•
ectric Energy Metering		-	-	•
	×	●	•	
				•
anerator Protection				
onormal Voltage	•	•	•	•
ver-current Warning	×	•	•	•
ver current Protection		•	•	•
ver Frequency Protection		•	•	•
ort Circuit Protection	MCCB / ●	MCCB / ●	MCCB / ●	MCCB / ●
ngine Figure				
I Pressure	•	•	•	•
ater Temperature	•	•	•	
uel Meter / Fuel Sensor	<u> </u>	-	-	
	●/○	●/○	●/○	●/○
beed	•	•	•	•
attery Voltage	•	•	•	•
apsed Time	•	•	•	•
ngine Protection				
w Oil Pressure Warning	×	•	•	۲
w Oil Pressure Protection	•	•	•	•
gh Temperature Warning	×	•	•	•
gh Temperature Protection	•	•	•	•
verspeed Warning	×	•	•	•
verspeed Protection	×	•	•	•
ternator Charger	•	•	•	•
unctions				
emote Start	•	•	•	•
//F (Auto Main Failure)	•	•	•	•
ogrammable Intput	•	•	•	•
ogrammable Output	•	•	•	•
pand Module	×	0	0	0
ommunication Function	×	0	0	•/ RS232 / 485
ommunication Port	USB	0	0	RS232 / 485
AN	•	×	•	•
ervice Indicate	×	×	•	•
nult History	· · ·	•		
en-Gen Synchronising	-	-		
en-Gen Synchronising en-Mains Synchronising	×	×	××	•

*Remark:* • Standard Supply

 Tide Power Technology Co., Ltd.
 NO.1 Building, YiXu Mechanical & Electrical Park, Gaishan Town, Cangshan District, Fuzhou, Fujian, China.

 Our Tel: +86-591-28068999, Fax: +86-591-28068900
 Email: sales@tpshk.com
 www.tpshk.com

#### "Ensure a quieter life with our sound attenuation system." Features:

# Extremely Rugged & Highly Corrosion Resistant Construction

- Body made from 2.0mm sheet steel components with powder coating
- Built-in fuel tank integrated into the skid-mount base for your option.
- Excellent design and craftmanship
- Compact structure and longer service life
- Residential silcencer to make sure the sound level and installed on top.
- Zinc alloy with black powder coated locks and hinges and proven to withstand corrosive conditions.

# Easy Commissioning and Maintenance

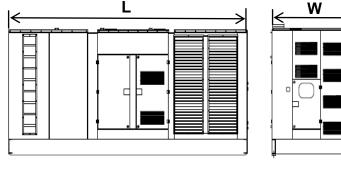
- Separate & Standing control room at end side, easy reachable electrical power connections to the inside busbar.
- Side doors allowing 180° opening rotation .
- Radiator fill access through cover in canopy roof.
- Lube oil drain and radiator drain.
- Manual lube oil pump for your option.

# Security and Safety

- Earth leakage protection.
- 60mm non-inflammable sponge inside.
- Control panel viewing window in a lockable access door.
- Emergency stop button mounted on canopy exterior.
- Fuel fill and battery can only be reached via lockable access doors.
- Exhaust piping enclosed by aluminum silicate cotton for operator safety
- Efficient management of cooling air to avoid high water temperature, reliable operation under harshest conditions.

# Transportability

- Lifting points on top to move genset easily.
- Fork lift legs provided and easy to loose to fix the genset.



<b>Overall Dimensions &amp; Weight &amp; Noice</b>											
Dimensions	Base Tank @	@100% Load									
( L x W x H ) mm	kg	dB(A) at 7m	Hours	Litres							
5900x2000x2500	10500	≪85	N/A	N/A							





Η

#### Automatic Transfer Switch

Tide Power offers not only a changeover switch but also an integrated mains detection and switch system for your 24 Hour Power Protection. The system enables automatic start-up and operation of the generating set in the event of a mains power failure, overvoltage or loss of a mains automatic re-transfer once it come back.

#### System Advantages

- Automatically transfer and re-transfer load from main power to gen-power without operator intervention.operation (Both automatic and manual).
- ATS Controller (AMF function), seamless integration with AMF25
- Available from 32 4000A, better protection for 4 pole switch.
- Available in standard, bypass isolation and service-entrance configurations.
- Configurable in open, closed and programmed transition operating modes.
- Designed to interface seamlessly with TIDE POWER generators and switchgear.
- Drip proof IP42 enclosure.
- Easy installation: wall-mounted & floor standing
- Comes fully loaded with the technology to do the job.

#### 50/60 Hz, 32-4000 Amps

Rated Current	Amps	32	63	80	100	125	160	200	250	300	315	400	630	800	1000	1250	1600	2000	2500	3200	4000A
	Chinese	×	Α	×	Α	×	в	×	с	×	×	с	с	D	D	D	D	Е	E	E	×
Breaker Type	ABB	в	в	×	в	в	в	в	в	×	с	с	D	D	D	D	D	Е	E	×	×
	Socomec	×	в	в	в	в	в	×	в	×	×	с	D	D	D	D	Е	Е	E	E	E

**Dimensions : mm** A: 400×200×500

B: 500×300×650 C: 600×400×1200

D: 800×600×1400

E: 1000×800×1600

**Optionals (All depends)** 

#### Genset:

#### **Materials & Miscellaneous**

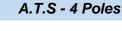
- Ÿ Marine class painting and other special painting
- Ÿ Standard accoustic enclosure genset
- Ÿ Extended warranty
- Ÿ Extended factory test
- Ÿ Additional sensors
- Ÿ Off road trailer type
- Ÿ Standard ATS
- Ϋ́ Mounted fire extinguisher
- Ÿ Additional vibration isolation
- Ϋ Wooden case packaging
- Ÿ Tide Power tool kit
- Ÿ Additional operation manual
- Ÿ Nylon canvas wrapped packaging
- Hron shelf for double stack shipping
- Ÿ Water jacket heater
- Additional CE features selection.

#### **Custom-Made solutions**

#### Genset:

#### Materials & Miscellaneous

- Ön road trailer (EU) type
- Ÿ Rental type genset
- Ÿ Mining type genset
- Ÿ Marine type genset
- Ÿ High temp. Radiator for silenttype genset
- Ÿ EPA series gensets





# **Optionals (All depends)**

#### Diesel Engine/ Baseframe Mounted Accessories:

#### **Cooling System**

- Ÿ Engine heat guards
- Ϋ Low coolant level alarm & shutdown (Depends on engine series)
- ϔ High temp. & Anti-erosion radiator upgrade for open type genset
- Ÿ 50% antifreeze @-36°C

#### Filters

Ÿ Extra air filters for time-maintenance

- Double heavy duty air filters
- Ÿ Extra fuel filters for time-maintenance
- Ÿ Extra oil filters for time-maintenance

#### Exhaust

Ÿ Residential silencer for open type genset

- Ÿ Stainless steel silencer and kits
- Heat protection guard

#### Fuel & Oil

Ϋ́ Separated / External fuel tank

- Ÿ Water fuel separator
- Ϋ3 way fuel valve
- Ÿ Manual bypass valve
- Ÿ Lub oil make up tank
- Ľub oil drain pump
- Ÿ Fuel level sensor
- Ÿ Fuel cooler
- Ÿ Automatic remote fuel supply with fuel level switch
- & low fuel level alarmshutdown.
- Öoolant heater 220/240V
- Ÿ Lub-oil heater for severe cold weather

#### **Starting & Charging**

- Ÿ Bulk starting battery -17°C below
- Ÿ Battery removal switch
- Ÿ Battery heater

#### Control System & Power Termination:

#### **Control System & Breakers**

- Ÿ Different functional modules with
- Tide Easycon refer to other table
- $\ddot{Y}$  Mounted audible and visable llighting
- Ÿ Control panel cover (80kva or below)
- Ÿ Motorized circuit breaker 3 Poles
- Ϋ́ Motorized circuit breaker 4 Poles
- ŸACB 3 Poles
- Ÿ MCCB 4 poles
- $\ddot{\mathsf{Y}}$  Different breaker brands, like ABB etc
- Ÿ Leakage protection switch

#### **Custom-Made solutions**

#### Diesel Engine/ Baseframe Mounted Accessories:

#### **Cooling System**

- Ÿ Anti-erosion radiator for silent type genset
- Ϋ́ Remote radiator with heat exchanger
- Ÿ Remote cooling tower with heat exchanger

#### Filters

- Mounted heavy duty air filter

#### Exhaust

Ÿ Mounted heavy duty air filter

#### Fuel & Oil

- Bulk base fuel tank
- Bunded base fuel tank

#### **Starting & Charging**

Ÿ None

#### **Control System & Power Termination:**

#### **Control System & Breakers**

- Various standard sockets mounted outside the enclosure

# Brushless Alternator:

- Ÿ12 Lead stator (change voltage depends)
- Knterchangeable S.A.E flanges and drive discs
- $\ddot{Y}$  Convenient filters on air inlets and outlets
- Ÿ Coastal type [] Alternator painting color P.M.G or auxiliary
- ŸAREP for Leroy-Somer only
- Ÿ Shunt trip
- Ÿ Exterior potentiometer
- Ÿ Auxiliary contacts and double bearing
- Änti-condensation heater
- Ÿ Stator thermal protection
- Ÿ Quadrature droop kits

# Enclosure & Canopy:

# Weather protective & Sound proof

- Ÿ R series
- ISO 20ft containerized
- Ÿ ISO 40ft containerized
- Stainless steel locks and hinges

# **Custom-Made solutions**

# Brushless Alternator:

- Ÿemperature rise class F Marine type alternator P upgrade HV

# Enclosure & Canopy:

#### Weather protective & Sound proof

- Super silent enclosure

Ϋ Weather proof enclosure

- Älat sponge sound absorber enclosure
- $\ddot{\mathbf{P}}$ orous sheet with rockwool sound absorber enclosure

#### Please refer to Tide Power sales department for full details of the above options.

#### Warranty

Tide Power distributor, dealer, or authorized representative performs startup within 6 months of the date of shipment from the factory, warranty coverage will begin on the startup date (Register the startup date to Tide with in 6 month is essential and can be enforced). This warranty does not apply to malfunctions caused by damages, unreasonable use, misuse, repair or service by unauthorized persons, or normal wear and tear.

# Warranty Coverage

Generators used to commercial utility source: One (1) year or 1000 hours (whichever occurs first) from date of shipment from the factory or registered startup date.